





Prime North Tollway Location

Close Proximity to Retail and Restaurants

50-Person Conference Center

Tenant Lounge



Fitness Center



Structures Parking & Surface Visitor Parking



On-Site Management and Engineering




On-Site Cafe



Monument Signage Available

NEW STANDARD OF EXCELLENCE AT

WELLINGTON CENTRE






TENANT Lounge













50-PERSON CONFERENCE CENTER





CAFE + COFFEE BAR







PRIME TOLLWAY LOCATION

Centrally Positioned Between Uptown and Legacy






VIBRANT

LIVE. WORK. PLAY.

LOCATION

AREA Amenities





150+ DINING

GALLE

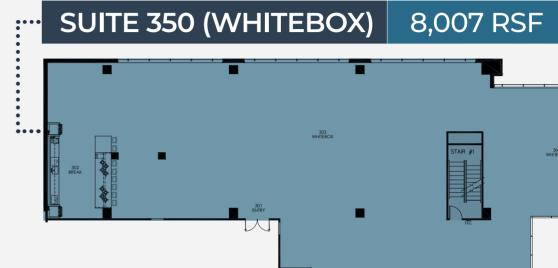
DININC

BLANK CANVAS WAITING FOR YOUR VISION











		0 0			
			T	ļ 	
303 WHITEBOX			STAIR #1	304 WHITEBO	x
	•		FEC		B
. #1		305 WHITEBOX		307 EXIT	
. #2				EXIT	

FULLY OUTFITTED













N MOH

WELLINGTON CENTRE

TAYLOR LYNCH

972.834.3339 tlynch@forgecommercial.com

GRANT SUMNER

214.244.6972 gsumner@forgecommercial.com

JACKSON DONOVAN

502.322.0991 jdonovan@forgecommercial.com